Æ



COVID-19 Vaccination Uptake in Ireland Weekly Report Autumn Campaign 2023

Week ending Sunday 05th November 2023

Latest Summary Statistics Absolute Numbers of COVID-19 Autumn Campaign Doses and Percentage Uptake of the Census 2022 Population since 18/09/2023 as of end 05/11/2023, midnight

Age Group	No. Completed Primary Course Doses	No. Autumn Booster Doses	Census 2022 Population	No. Autumn Booster doses as % Uptake Census 2022 Population
70+yrs	11	238355	538171	44.3
50-69yrs	16	184673	1157982	15.9
50+yrs	27	423028	1696153	24.9

Slides prepared by the Health Protection Surveillance Centre 6th November 2023

Vaccination status definitions

- Autumn booster=Anyone amongst the eligible cohorts who got any booster dose on or after 18/09/2023. The groups
 eligible are as follows:
 - 70+ year olds: reported percentage uptake is calculated using the CSO 2022 as a denominator
 - 50-69 year olds: reported percentage uptake is calculated using the CSO 2022 as a denominator
 - Health care workers: reported absolute number based on risk factor type captured in COVAX as healthcare worker
 - Long-term care facility residents: reported absolute number based on risk factor type captured in COVAX as Health care workers: reported absolute number based on risk factor type captured in COVAX as long-term care facility resident
 - Immunocompromised: reported absolute numbers based on a person being denoted as immunocompromised at the immunisation record level in COVAX; operational performance to be monitored over the Autumn/Winter campaign to be monitored against an estimated population based on an estimate of 106,000 (the number of persons noted as immunocompromised based on their last vaccination)
 - Clinically vulnerable: reported absolute number based on risk factor name captured in COVAX as medical, excluding risk factor type noted as pregnant
 - Pregnant: reported absolute number based on risk factor type captured in COVAX as pregnant
 - As well as these risk groups NIAC guidance states that access to an autumn booster vaccine should be available for those who, following discussion of their reasons with a health care provider (e.g., GP, pharmacist or vaccination centre), request vaccination. Therefore, there may be people who do receive a booster who do not fall into any of the above groups
- Autumn/Primary Course Completed (PCC) =The number of people over 5 years of age who have completed their primary course (fully vaccinated=two doses of two dose vaccine plan or one dose of a single Janssen vaccine, including those who are immunocompromised and have received an extra, third (primary) dose, in order to complete this course)*

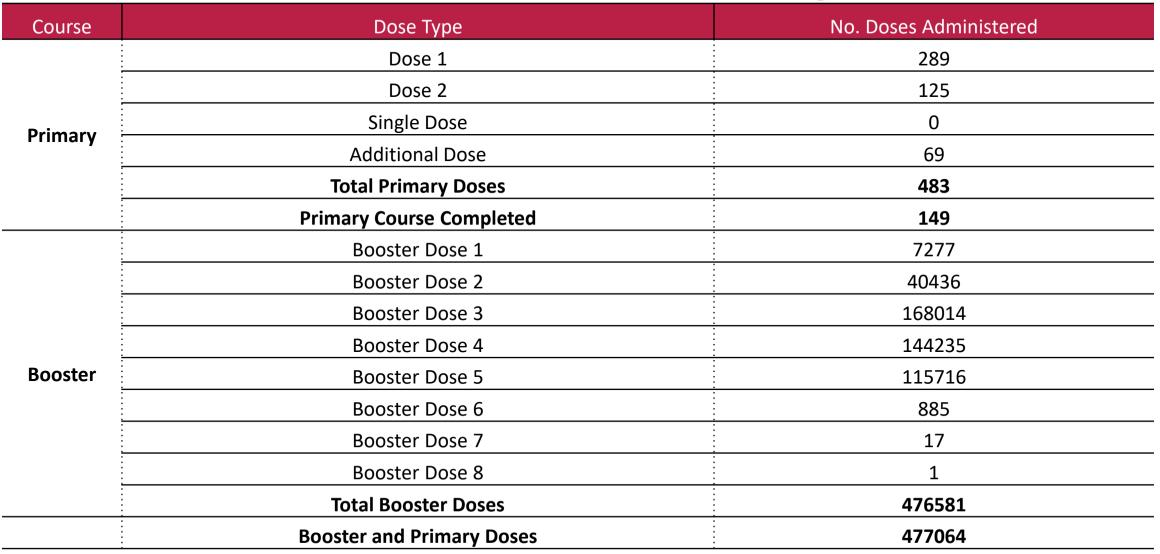
* The total number of final primary course completed doses received is based on the correct combination of doses administered as per NIAC guidance

Methodology



- Data were provided by OCIO based on data in the data lake PROD environment (includes COVAX registered vaccinations and GP administered vaccinations).
- <u>DENOMINATOR USE</u>: In this report, uptake is calculated based on Census 2022 population (n= 5,149,139 total; n=3,930,572 for adults/18+ year olds, n=4,361,794 for eligible 12+ year olds; n=4,853,724 for eligible 5+ year olds). See <u>https://www.cso.ie/en/releasesandpublications/ep/p-cpsr/censusofpopulation2022-</u> summaryresults/populationchanges/

Absolute number of COVID-19 Autumn doses by type administered since 18/09/2023 as of end 05/11/2023, midnight



hose

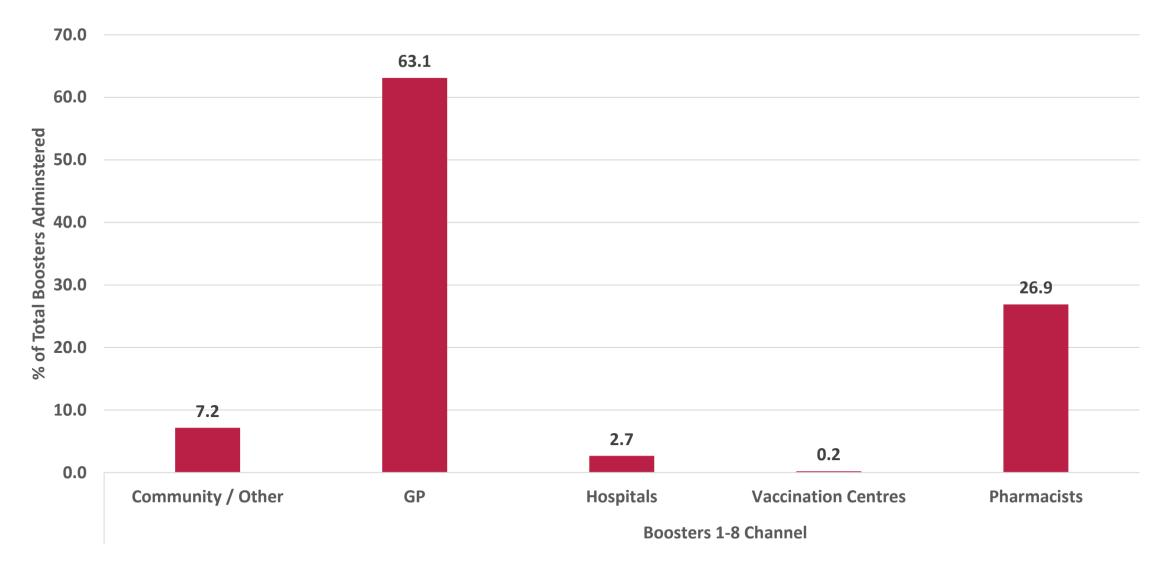
Absolute numbers of COVID-19 Autumn booster doses by age group administered since 18/09/2023 as of end 05/11/2023, midnight and estimated percentage uptake of the Census 2022 population



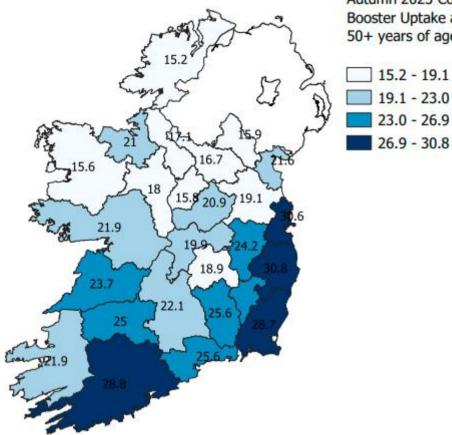
Age Group	No. Autumn Boosters Doses	Census 2022 Population	No. Autumn Boosters % Uptake Population Census 2022
All Ages	476581	5149139	9.3
6months+	476581	5120241	9.3
6months-49yrs	53553	3424088	1.6
5+yrs	476579	4853724	9.8
12+yrs	476524	4361794	10.9
12-17yrs	777	431222	0.2
18+yrs	475747	3930572	12.1
50+yrs	423028	1696153	24.9
60+yrs	357477	1048985	34.1
50-69yrs	184673	1157982	15.9
65+yrs	307193	776315	39.6
70+yrs	238355	538171	44.3

Percentage of Autumn Booster Doses by Distribution Channel administered since 18/09/2023 as of end 05/11/2023, midnight



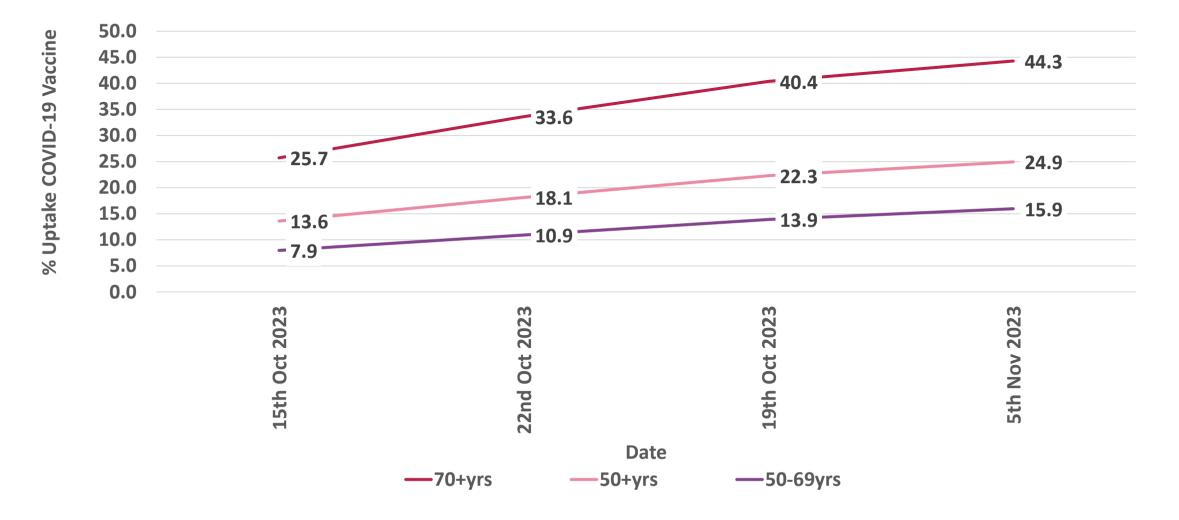


Uptake of Autumn Booster doses by county as a percentage of the Census 2022 population among 50+ year olds since 18/09/2023 as of end 05/11/2023, midnight



Autumn 2023 Covid-19 Vaccination Booster Uptake as a % of Census 2022 Population-50+ years of age hpso

Uptake of Autumn Booster doses as a percentage of the Census 2022 population by select age group since 18/09/2023 by week, 15/10/2023 to 05/11/2023



hpso

Uptake of Autumn Booster & Seasonal Influenza doses by HSE HCWs since 18/09/2023 to 02/11/2023



- Overall Uptake mong 108,033 HSE HCWs
 - 12,467 received COVID-19 vaccine, an uptake of 11.5%.
 - 26,203 received influenza vaccine, an uptake of 24.3%
 Amongst those who received a vaccine:
 - \circ 11,533 (10.7% of all HSE HCWs) received both COVID-19 and influenza vaccine
 - \circ 934 (0.9% of all HSE HCWs) received COVID-19 vaccine only
 - $\,\circ\,$ 14.670 (13.6% of all HCWs) received influenza vaccine only

Uptake of Autumn Booster & Seasonal Influenza doses by Fair Deal residents in residential care facilities since 18/09/2023 to 02/11/2023



• 547 residential care facilities with 23,140 residents availing of the Fair Deal Scheme

Influenza Vaccination Uptake

- Overall uptake was 68.3% with 17 (3.1%) of the 547 RCFs reporting 100% uptake
- 86 locations (15.7%) where no vaccinations reported or uptake was <=10%
- Uptake >10% and <90% reported in 350 (64.0%) locations and >=90% in the remaining 94 (17.2%) sites

COVID-19 Vaccination Uptake

- Overall uptake was 62.7% with 14 (2.6%) of the 547 RCFs reporting 100% uptake
- 92 (16.8%) locations where no vaccinations reported or where uptake <=10%
- Uptake >10% and <90% reported in 391 (71.5%) locations and >=90% in the remaining 50 (9.1%) sites

Acknowledgements



Sincere thanks to the following for providing the data for this report:

- National Immunisation Office (NIO)
- Office of the Chief Information Officer (OCIO)
- HSE Integrated Information Services (IIS) and COVAX Implementation team of Salesforce, IBM, PWC, EY
- HSE procurement/acute hospitals/CHOs/vaccinating teams and administrators/IT staff
- HSE Health Intelligence, Strategic Planning & Transformation Unit
- NHSS for Fair Deal Resident Data
- HR-Sap for HSE HCW Data



@hpscireland







Caveats

- Uptake data reported refers to the period up to midnight of the last day of the latest epidemiological week Monday to Sunday.
- Where county and/or age group calculation of estimated uptake exceeds 100% due to data capture issues within Coax or where the numerator exceeds the population estimate/denominator then the uptake will be rounded down to 99.9% (unless otherwise indicated in the report).
- The population denominator used to calculate percentage uptake is Census 2022
 - https://www.cso.ie/en/releasesandpublications/ep/p-cpsr/censusofpopulation2022-summaryresults/populationchanges/
- Total reported doses in this report now includes all vaccination doses on the IIS/COVAX data system, including those received abroad by Irish residents.
- Autumn/Winter doses are administered to individuals in receipt of any booster dose (1-5) since 18/09/2023 who were eligible for booster dose under previous guidance but also included primary doses during this period.
- Reported figures excludes vaccination records where the death of the individual has been recorded.
- Immunocompromised status was recorded at time primary course was completed and so may not accurately reflect the current immunocompromised population or immunocompromised at time of latest vaccination.
- Details of uptake by various risk factor groups/target cohorts such as healthcare workers, long term care facility residents, the clinically vulnerable, pregnant women and the immunocompromised is not yet available
- While data is presented in terms of total number of people receiving boosters as a proportion of total population, it should be noted that not all people within these populations will be eligible for vaccination at a given time for example if they have recently had COVID-19 infection.
- The data presented will focus primarily on all booster doses administered during the Autumn/Winter campaign as the number of individuals who have competed their primary course treatment is quite small, so much so that the numbers have a negligible impact on the calculation of the overall percentage uptake of COVID-19 vaccination in the general population.